TOCRIS a biotechne brand

Batch No.: 1

Certificate of Analysis

www.tocris.com

Catalog No.: 4840

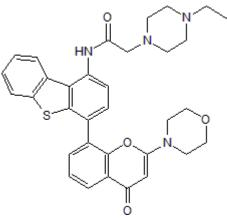
Product Name: KU 0060648

CAS Number: **IUPAC Name:** 881375-00-4

4-Ethyl-N-[4-[2-(4-morpholinyl)-4-oxo-4H-1-benzopyran-8-yl]-1-dibenzothienyl]-1-piperazineacetamide

1. PHYSICAL AND CHEMICAL PROPERTIES

Batch Molecular Formula: Batch Molecular Weight: Physical Appearance: Solubility: Storage: **Batch Molecular Structure:** $C_{33}H_{34}N_4O_4S.$ ^{1/2}H₂O 591.72 Beige solid 2eq.HCl to 100 mM Store at -20°C



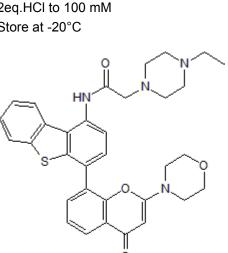
2. ANALYTICAL DATA

HPLC: ¹H NMR: Mass Spectrum: **Microanalysis:**

Shows 97.3% purity Consistent with structure Consistent with structure Carbon Hydrogen Nitrogen Theoretical 66.98 5.96 9.47 Found 67 5.89 9.37

Caution - Not Fully Tested • Research Use Only • Not For Human or Veterinary Use

bio-techne.com	North America	China	Europe Middle East Africa	Rest of World
info@bio-techne.com techsupport@bio-techne.com	Tel: (800) 343 7475	info.cn@bio-techne.com Tel: +86 (21) 52380373	Tel: +44 (0)1235 529449	www.tocris.com/distributors Tel:+1 612 379 2956



TOCRIS a biotechne brand

Batch No.: 1

www.tocris.com

Product Name: KU 0060648

881375-00-4

CAS Number: IUPAC Name:

4-Ethyl-N-[4-[2-(4-morpholinyl)-4-oxo-4H-1-benzopyran-8-yl]-1-dibenzothienyl]-1-piperazineacetamide

Description:

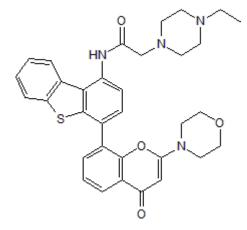
Dual PI 3-K and DNA-PK inhibitor (IC₅₀ values are <0.1, 0.5, 4 and 19 nM for PI 3-K δ , PI 3-K β , PI 3-K α and DNA-PK respectively). Inhibits proliferation of MCF7 cells in vitro and delays growth of MCF7 xenografts in mice. Also enhances CRISPR-Cas9-mediated homology-directed repair (HDR) efficiency ~2 to 4-fold, and decreases nonhomologous endjoining (NHEJ) frequency ~40%; maximum effect seen at 250 nM.

Physical and Chemical Properties:

Batch Molecular Formula: $C_{33}H_{34}N_4O_4S$. $\frac{1}{2}H_2O$ Batch Molecular Weight: 591.72 Physical Appearance: Beige solid

Minimum Purity: >97%

Batch Molecular Structure:



Storage: Store at -20°C

Solubility & Usage Info: 2eq.HCl to 100 mM

Stability and Solubility Advice:

Some solutions can be difficult to obtain and can be encouraged by rapid stirring, sonication or gentle warming (in a 45-60°C water bath).

Catalog No.: 4840

Information concerning product stability, particularly in solution, has rarely been reported and in most cases we can only offer a general guide. Our standard recommendations are:

SOLIDS: Provided storage is as stated on the product label and the vial is kept tightly sealed, the product can be stored for up to 6 months from date of receipt.

SOLUTIONS: We recommend that stock solutions, once prepared, are stored aliquoted in tightly sealed vials at -20°C or below and used within 1 month. Wherever possible solutions should be made up and used on the same day.

Licensing Information:

Sold under license from Cancer Research Technology Ltd.

References:

Robert et al (2015) Pharmacological inhibition of DNA-PK stimulates Cas9-mediated genome editing. Genome Med. 7 93. PMID: 26307031.

Munck et al (2012) Chemosensitization of cancer cells by KU-0060648, a dual inhibitor of DNA-PK and PI-3K. Mol.Cancer Ther. 11 1789. PMID: 22576130.

Dumont *et al* (2009) Radiosensitising agents for the radiotherapy of cancer: novel molecularly targeted approaches. Expert Opin.Ther.Patents **19**775. PMID: 19456277.

Caution - Not Fully Tested • Research Use Only • Not For Human or Veterinary Use

bio-techne.com	North America	China	Europe Middle East Africa	Rest of World
info@bio-techne.com techsupport@bio-techne.com	Tel: (800) 343 7475	info.cn@bio-techne.com Tel: +86 (21) 52380373	Tel: +44 (0)1235 529449	www.tocris.com/distributors Tel:+1 612 379 2956