

Certificate of Analysis

www.tocris.com

Product Name: Chetomin

Catalog No.: 4705 Batch No.: 4

CAS Number: IUPAC Name:

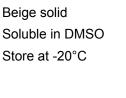
(3S,5aR,10bS,11aS)-2,3,5a,6,10b,11-hexahydro-3-(hydroxymethyl)-10b-(3-[(1S,4S)-3-[[4-(hydroxymethyl) -5,7-dimethyl-6,8-dioxo-2,3-dithia-5,7-diazabicyclo[2.2.2]oct-1-yl)methyl]-1H-indol-1-yl]-2-methyl-3,11a-epidithio-11aH-pyrazino[1',2':1,5]pyrrolo[2,3-b]indole-1,4-dione

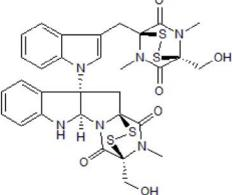
1. PHYSICAL AND CHEMICAL PROPERTIES

1403-36-7

Batch Molecular Formula:	$C_{31}H_{30}N_6O_6S_4$
Batch Molecular Weight:	710.87
Physical Appearance:	Beige solid
Solubility:	Soluble in DMS
Storage:	Store at -20°C

Batch Molecular Structure:





2. ANALYTICAL DATA

HPLC: ¹H NMR:

Shows 99.5% purity Consistent with structure

Caution - Not Fully Tested • Research Use Only • Not For Human or Veterinary Use

bio-techne.com	North America	China	Europe Middle East Africa	Rest of World
info@bio-techne.com techsupport@bio-techne.com	Tel: (800) 343 7475	info.cn@bio-techne.com Tel: +86 (21) 52380373	Tel: +44 (0)1235 529449	www.tocris.com/distributors Tel:+1 612 379 2956



Product Information

Print Date: Nov 16th 2018

www.tocris.com

Product Name: Chetomin

1403-36-7

Catalog No.: 4705 Batch

Batch No.: 4

CAS Number: IUPAC Name:

(3S,5aR,10bS,11aS)-2,3,5a,6,10b,11-hexahydro-3-(hydroxymethyl)-10b-(3-[(1S,4S)-3-[[4-(hydroxymethyl) -5,7-dimethyl-6,8-dioxo-2,3-dithia-5,7-diazabicyclo[2.2.2]oct-1-yl)methyl]-1H-indol-1-yl]-2-methyl-3,11a-epidithio-11aH-pyrazino[1',2':1,5]pyrrolo[2,3-b]indole-1,4-dione

Description:

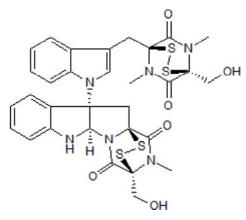
Targets the CH1 domain of CBP/p300; inhibits interaction of HIF-1 α , HIF-2 α and STAT2 with CBP/p300. Attenuates hypoxiainduced gene expression in vitro and in vivo; radiosensitizes human HT 1080 fibrosarcoma cells in vitro.

Physical and Chemical Properties:

Batch Molecular Formula: $C_{31}H_{30}N_6O_6S_4$ Batch Molecular Weight: 710.87 Physical Appearance: Beige solid

Minimum Purity: >98%

Batch Molecular Structure:



Storage: Store at -20°C

CAUTION - This product is light sensitive and we recommend that the solid material and any solutions obtained are protected from exposure to light.

Solubility & Usage Info:

Soluble in DMSO

This product is supplied as a lyophilized solid and may be very hard to visualize. Solutions should be made by adding solvent directly to the vial. The vial should then be vortexed vigorously to ensure the product has completely dissolved.

Stability and Solubility Advice:

Some solutions can be difficult to obtain and can be encouraged by rapid stirring, sonication or gentle warming (in a 45-60°C water bath).

Information concerning product stability, particularly in solution, has rarely been reported and in most cases we can only offer a general guide. Our standard recommendations are:

SOLIDS: Provided storage is as stated on the product label and the vial is kept tightly sealed, the product can be stored for up to 6 months from date of receipt.

SOLUTIONS: We recommend that stock solutions, once prepared, are stored aliquoted in tightly sealed vials at -20°C or below and used within 1 month. Wherever possible solutions should be made up and used on the same day.

References:

Lee and Mapp (2010) Transcriptional switches: chemical approaches to gene regulation. J.Biol.Chem. 285 11033. PMID: 20147748.

Staab et al (2007) Effects of HIF-1 inhibition by chetomin on hypoxia-related transcription and radiosensitivity in HT 1080 human fibrosarcoma cells. BMC Cancer 13 213. PMID: 17999771.

Kung et al (2004) Small molecule blockade of transcriptional coactivation of the hypoxia-inducible factor pathway. Cancer Cell 6 33. PMID: 15261140.

Caution - Not Fully Tested • Research Use Only • Not For Human or Veterinary Use

bio-techne.com	North America	China	Europe Middle East Africa	Rest of World
info@bio-techne.com techsupport@bio-techne.com	Tel: (800) 343 7475	info.cn@bio-techne.com Tel: +86 (21) 52380373	Tel: +44 (0)1235 529449	www.tocris.com/distributors Tel:+1 612 379 2956