biotechne[®] TOCRIS

Certificate of Analysis

www.tocris.com

Catalog No.: 4080

EC Number: 298-862-8

Print Date: Nov 18th 2024

Batch No.: 26

Product Name: ATPγS tetralithium salt

CAS Number: 93839-89-5 IUPAC Name: Adenosine-5'-(γ-thio)-triphosphate tetralithium salt

1. PHYSICAL AND CHEMICAL PROPERTIES

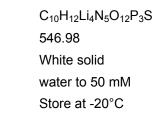
Batch Molecular Formula: Batch Molecular Weight:

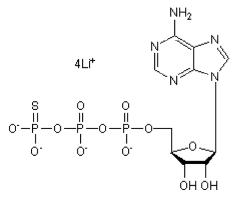
Physical Appearance:

Solubility:

Storage:

Batch Molecular Structure:





2. ANALYTICAL DATA

HPLC: Mass Spectrum: Shows 87.4% purity Consistent with structure

Caution - Not Fully Tested • Research Use Only • Not For Human or Veterinary Use

bio-techne.com	North America	China	Europe Middle East Africa	Rest of World
info@bio-techne.com techsupport@bio-techne.com	Tel: (800) 343 7475	info.cn@bio-techne.com Tel: +86 (21) 52380373	Tel: +44 (0)1235 529449	www.tocris.com/distributors Tel:+1 612 379 2956

biotechne[®] TOCRIS

Print Date: Nov 18th 2024

26

Product Name: ATPγS tetralithium salt

CAS Number: 93839-89-5 IUPAC Name: Adenosine-5'-(γ-thio)-triphosphate tetralithium salt

Description:

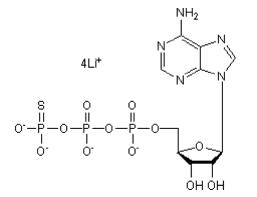
ATP γ S tetralithium salt is a P2 purinergic receptor agonist. Nonhydrolyzable analog of ATP (Cat. No. 3245).

Physical and Chemical Properties:

Batch Molecular Formula: C₁₀H₁₂Li₄N₅O₁₂P₃S Batch Molecular Weight: 546.98 Physical Appearance: White solid

Minimum Purity: ≥85%

Batch Molecular Structure:



Storage: Store at -20°C

Solubility & Usage Info:

water to 50 mM

CAUTION - This product has been shown to undergo decomposition when dissolved in aqueous solution. The rate of decomposition can be minimized by making sure the pH of the solution remains basic (pH 7.5-10) and that solutions are used on the day of preparation.

Catalog No.: 4080

EC Number: 298-862-8

Stability and Solubility Advice:

Some solutions can be difficult to obtain and can be encouraged by rapid stirring, sonication or gentle warming (in a 45-60°C water bath).

Information concerning product stability, particularly in solution, has rarely been reported and in most cases we can only offer a general guide. *Unless contradicted by product-specific protocols or instructions, our standard recommendations apply:

SOLIDS: Provided storage is as stated on the product label and the vial is kept tightly sealed, the product can be stored for up to 6 months from date of receipt.

SOLUTIONS: We recommend that stock solutions, once prepared, are stored aliquoted in tightly sealed vials at -20°C or below and used within 1 month. Wherever possible solutions should be made up and used on the same day.

References:

Peck and Herschlag (2003) Adenosine 5'-O-(3-thio)triphosphate (ATPgammaS) is a substrate for the nucleotide hydrolysis and RNA unwinding activities of eukaryotic translation initiation factor eIF4A. RNA **9** 1180. PMID: 13130132.

Evans *et al* (1995) Pharmacological characterization of heterologously expressed ATP-gated cation channels (P2X purinoceptors). Mol.Pharmacol. **48** 178. PMID: 7544432.

Chrysogelos *et al* (1983) The structure of recA protein-DNA filaments. 2 recA protein monomers unwind 17 base pairs of DNA by 11.5 degrees/base pair in the presence of adenosine 5'-O-(3-thiotriphosphate). J.Biol.Chem. **258** 12624. PMID: 6313668.

Caution - Not Fully Tested • Research Use Only • Not For Human or Veterinary Use

bio-techne.com	North America	China	Europe Middle East Africa	Rest of World
info@bio-techne.com techsupport@bio-techne.com	Tel: (800) 343 7475	info.cn@bio-techne.com Tel: +86 (21) 52380373	Tel: +44 (0)1235 529449	www.tocris.com/distributors Tel:+1 612 379 2956