biotechne[®] TOCRIS

Certificate of Analysis

www.tocris.com

Product Name:1-Oleoyl lysophosphatidic acid sodium saltCAS Number:325465-93-8IUPAC Name:1-O-9Z-Octadecenoyl-sn-glyceryl-3-phosphoric acid sodium salt

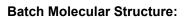
1. PHYSICAL AND CHEMICAL PROPERTIES

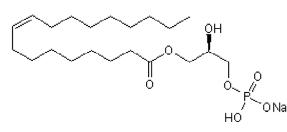
Batch Molecular Formula: Batch Molecular Weight:

Physical Appearance:

Storage:

C₂₁H₄₀NaO₇P 458.5 White solid Store at -20°C





2. ANALYTICAL DATA

Mass Spectrum:

Consistent with structure

Caution - Not Fully Tested • Research Use Only • Not For Human or Veterinary Use

bio-techne.com	North America	China	Europe Middle East Africa	Rest of World
info@bio-techne.com techsupport@bio-techne.com	Tel: (800) 343 7475	info.cn@bio-techne.com Tel: +86 (21) 52380373	Tel: +44 (0)1235 529449	www.tocris.com/distributors Tel:+1 612 379 2956

Catalog No.: 3854 Batch No.: 16

biotechne[®] TOCRIS

www.tocris.com

Product Name: 1-Oleoyl lysophosphatidic acid sodium salt

CAS Number: 325465-93-8

IUPAC Name: 1-O-9Z-Octadecenoyl-*sn*-glyceryl-3-phosphoric acid sodium salt

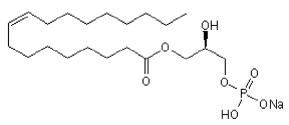
Description:

1-Oleoyl lysophosphatidic acid sodium salt is an endogenous agonist of the lysophospholipid receptors LPA₁ and LPA₂. 1-Oleoyl lysophosphatidic acid sodium salt inhibits differentiation of neural stem cells (NSCs) into neurons. Note: This product is typically prepared in PBS, pH 7.2, at a concentration of up to approximately 4 mg/mL.

Physical and Chemical Properties:

Batch Molecular Formula: $C_{21}H_{40}NaO_7P$ Batch Molecular Weight: 458.5 Physical Appearance: White solid

Batch Molecular Structure:



Storage: Store at -20°C

Solubility & Usage Info:

This product is supplied in lyophilized form. It may appear as a solid, gel or film and be very hard to visualize. Solutions should be made by adding solvent directly to the vial. The vial should then be vortexed vigorously to ensure the product has completely dissolved.

Stability and Solubility Advice:

Some solutions can be difficult to obtain and can be encouraged by rapid stirring, sonication or gentle warming (in a 45-60°C water bath).

Information concerning product stability, particularly in solution, has rarely been reported and in most cases we can only offer a general guide. *Unless contradicted by product-specific protocols or instructions, our standard recommendations apply:

SOLIDS: Provided storage is as stated on the product label and the vial is kept tightly sealed, the product can be stored for up to 6 months from date of receipt.

SOLUTIONS: We recommend that stock solutions, once prepared, are stored aliquoted in tightly sealed vials at -20°C or below and used within 1 month. Wherever possible solutions should be made up and used on the same day.

References:

Lapierre *et al* (2010) Lysophosphatidic acid signals through multiple receptors in osteoclasts to elevate cytosolic calcium concentration, evoke retraction, and promote cell survival. J.Biol.Chem. **285** 25792. PMID: 20551326.

Dottori *et al* (2008) Lysophosphatidic acid inhibits neuronal differentiation of neural stem/progenitor cells derived from human embryonic stem cells. Stem Cells **26** 1146. PMID: 18308941.

van Corven et al (1992) Mitogenic action of lysophosphatidic acid and phosphatidic acid on fibroblasts. Biochem.J. 281 163. PMID: 1731751.

Caution - Not Fully Tested • Research Use Only • Not For Human or Veterinary Use

bio-techne.com	North America	China	Europe Middle East Africa	Rest of World
info@bio-techne.com techsupport@bio-techne.com	Tel: (800) 343 7475	info.cn@bio-techne.com Tel: +86 (21) 52380373	Tel: +44 (0)1235 529449	www.tocris.com/distributors Tel:+1 612 379 2956

Catalog No.: 3854

16